
# How to ace an Exam or Test

## **Hi-Tech vs Old School Methods**

#### BASED ON OUR OBSERVATIONS WE HAVE PREPARED FOR YOU A COMPILATION OF THE BEST METHODS FOR PASSING ANY EXAM EASILY WITHOUT STUDYING.

# **Hi-Tech Methods**

#### Wireless Earpiece and Spy Button Camera or Pen Camera Method



Difficulty level: 1 out of 10

What you need: spy earpiece, hd spy button camera or Smartwatch or Pen Camera and any Smartphone.

Please watch VIDEO.



Spy earpiece kit with MP3 player Solo Method

With two mini ear receivers you can hear your recorded text, which converted to audio speech on MP3 player or any other audio device like Smart Phone, Cell phone and etc.. Nobody will ever notice that you have an ear piece even by looking directly at your ear from a close distance. Thanks for professional technology nobody can't ever hear any sound produced by the ear piece from the outside. This device is very easy and

The novelty on the market of exam devices is combination of wireless spy earpiece and HD Spy camera. We have wide selection of tiny earpieces and various spy cameras. The Spy Camera and Earpiece

used in combination or separately. For example, spy

and photos to any place in the World!! Our Combos

link.

safe for use. To learn more about this method and how we can help in audio note preparation please visit <u>this page</u>.

- Difficulty level: 1 out of 10
- What you need: spy earpiece

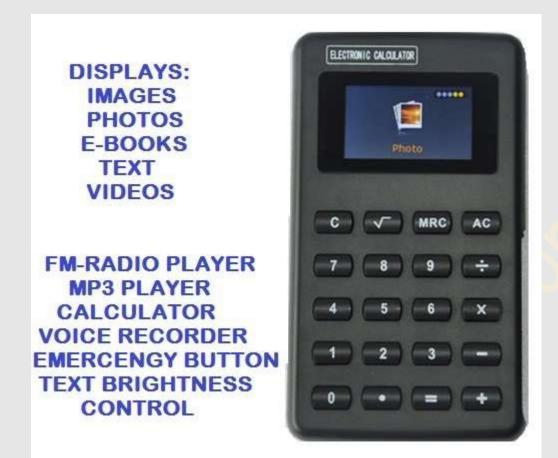
Headphones in a Sleeve Method



Using your cell phone with a normal headphones is very popular cheating method. To hide the headphone, slide it through the sleeve, while the cell phone is inside the pocket. Be sure to adjust the sound in advance not to be caught by your teacher.

- Difficulty level: 7 out of 10
- What you need: cell phone or MP3 player, headphones

**Magic Calculator Method** 



The magic calculator is like any other simple calculator but it has powerful hidden features. You press only one button and it transforms from the calculator to a book reader, allowing you to check your secret notes. Calculator has fast text scrolling speed so you can write down your notes in a second. The Magic Calculator also allows you to set text brightness. You can choose between 4 different text brightness modes. Magic calculator has emergency button. If you press this button it will eject you from the text and will bring back to Calculator mode. Also it will lock all other buttons, and to unlock the calculator you need to know special combination of buttons so it impossible to unlock it for any other person. Please watch <u>VIDEO</u>.

Difficulty level: 1 out of 10

What you need: <u>magic calculator</u>

### **SMS Method**

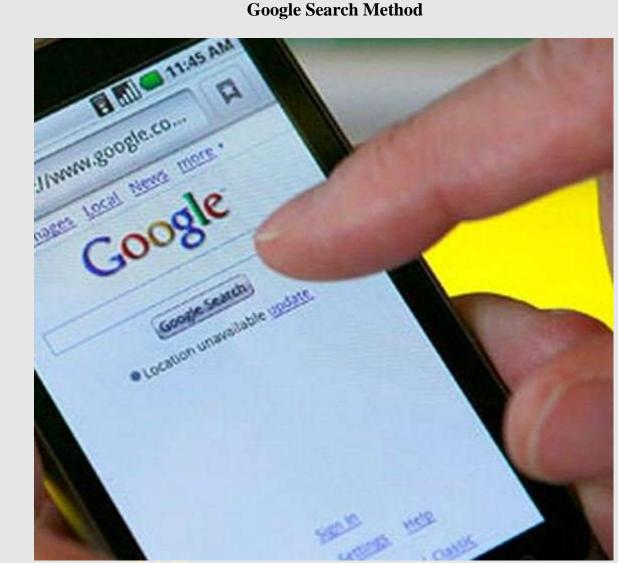


If you have a friend ready to help you and your Smartphone is nearby, send a text message with your exam questions or take a photo of your test bank. Your friend is sitting in front of a computer or having the necessary books and info will find and send you correct answers. As a variation of this method, you and your friend may send images for faster communication.

Difficulty level: <mark>8 out of 10</mark>

• What you need: Cellphone or Smartphone, MMS or 3G/4G network access

### **Google Search Method**



Looks like mission impossible but students find a way to search for an answer in Google. For that simply choose a seat that is out of teacher direct visibility. Good idea is to bookmark in advance the necessary resources.

- Difficulty level: 9 out of 10
- What you need: Smartphone, 3G/4G access

### **Old School Methods**

**Hidden Paper Notes** 



The best among cheating methods is using tiny paper notes. So how to cheat on a test using this method? Simpler than you might think! You may write or print the exam replies or formulas on a tiny piece of paper and then simply hide it wherever you like - in a sleeve, under exam paper. When the teacher is walking by, be sure to hide the note.

Difficulty level: <mark>5 out of 10</mark>

• What you need: paper, pen or printer, a lot of time for preparation

#### Notes on Your Arms/Legs



How to cheat on a test without supplemental stuff? One of the best methods is writing hints on your arm, hand or legs. Make sure that the parts of the body covered with notes are well hidden under clothes when your teacher is near you. And when necessary just slide back the sleeve to read your notes.

- Difficulty level: 5 out of 10
- What you need: pen, time for preparation




**UV-Pen** 

Difficulty level: 1 out of 10

What you need: UV-pen, time for preparation

#### **Bottle Label Trick**



time for preparation

If you are permitted to take a water bottle to the exam, use its label for writing or printing all the necessary information on its back side. To prevent the teacher from seeing your notes you may take Cola that is not transparent and hides the notes, then taking some sips, the notes on the label will reveal. Or simply keep the bottle on the floor and take it to "drink" only when you need a hint.

- Difficulty level: <mark>8 out of 10</mark>
- What you need: water bottle, pen or printer,



### **Draft Method**

How to cheat in exams if you know exam questions in advance? Make drafts for each question on a separate sheet. Then put them in correct order into your book/dictionary or under jacket. Having received your exam question from the teacher, simply pull out the draft you need and put it under the exam paper. If there are no special exam papers and you can use yours, simply switch the papers.

- Difficulty level: <mark>9 out of 10</mark>
  - What you need: paper, pen, time for

preparation

Whatever is the reason of your being unprepared to exam or test, what you need is a surefire strategy on <u>successful exam passing</u>. How to pass exams easily? Get ready in advance, don't panic, behave confident and relaxed — and YOU WILL PASS!!

Please check our exam guides and hints

www.exampassed.net

www.topspygadgets.com